

Coloring with the Chickies






<u>*HarperCollinsChildren'sBooks*</u>

www.trasler.com

www.chickiesbooks.com

Art © 2015 by Janee Trasler. Permission to reproduce and distribute this page is granted by the copyright holder, HarperCollins Publishers. All rights reserved.

Bathtime Safety Tips for Little Chickies



 \mathbf{O}

0

0

0

- Set water heater thermostat between 100-125 degrees Fahrenheit.
- Use a thermometer. Water temperature should be between
 90 and 100 degrees Fahrenheit.
- Have everything you'll need at hand and within reach before putting your liitle chickie in the bathtub.
- Never leave your little chickies alone in the bathtub.

0

- 🗕 Install a non-skid mat or decals. 👝
- 🗕 Use a non-slip bath mat.
- 🗕 Use a faucet cover.
- Dry all bathtub toys after each bath and run through dishwasher once a week.

0

Download "Bathtime for Chickies" song on www.chickiesbooks.com!

www.trasler.com

HarperCollinsChildren'sBooks

www.chickiesbooks.com

Art © 2015 by Janee Trasler. Permission to reproduce and distribute this page is granted by the copyright holder, HarperCollins Publishers. All rights reserved.